



Initiation and Belonging

A series of worksheets for

Years 7 and 8





Permission is given to photocopy and duplicate worksheets for <u>classroom use only</u>, not for resale or other distribution.

Every effort has been made to trace and acknowledge all materials used, but, in some cases, material has proved untraceable. Should any inadvertent infringement have occurred in copyright, I apologise and invite copyright owners to contact me.

Yours in Teaching

Sinh Bullet

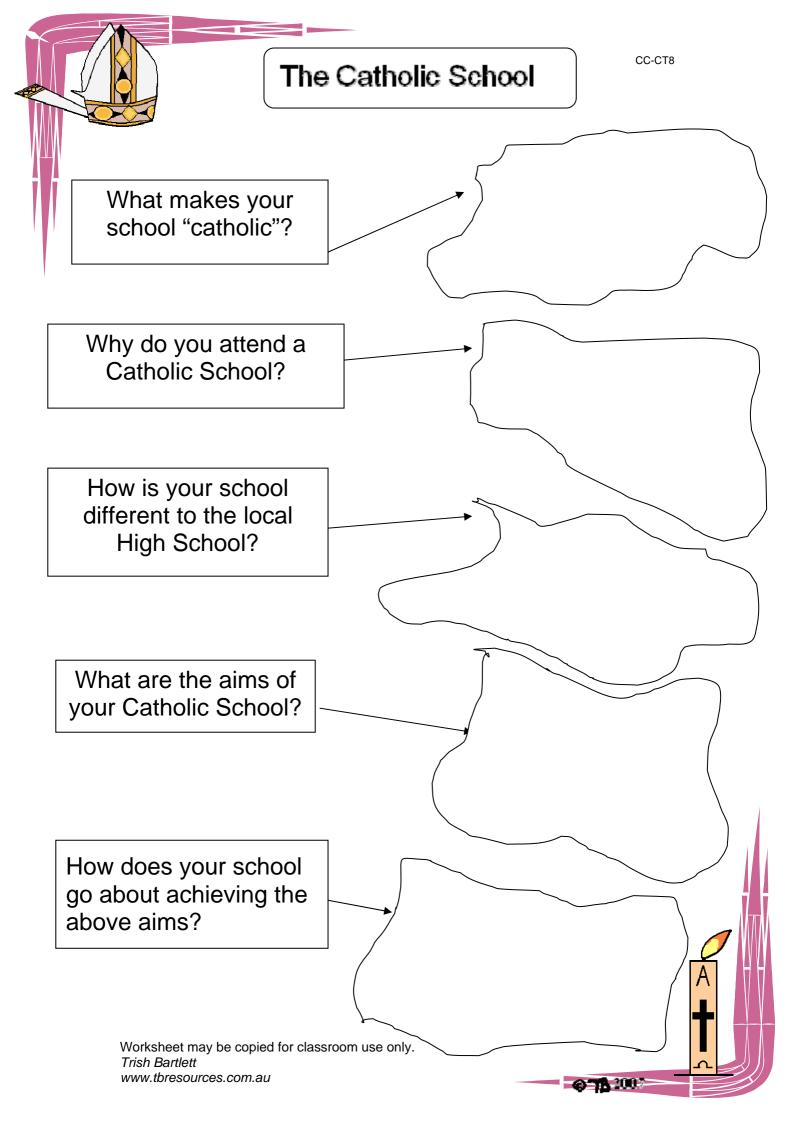
Trish Bartlett

Phone: 0411 157094

E-mail <u>trish@tbresources.com.au</u>
Website <u>www.tbresources.com.au</u>

Graphics designed by: Rachael Bartlett and Annie Tsai







My School — a Catholic school

Design a pamphlet promoting your school.

Make sure your pamphlet reflects the image and nature of your school.

Include the following:

vision statement

motto of the school

special features of your school

history of your school

things that makes your school different to other state school.





Initiation usually involves:

period of instruction

a test

a ceremony

ritual/s

whereby a person is admitted into an organisation or group.

Think of a group that you belong to.

I belong to

- Was there a period of instruction before becoming a full member of this group?
- If so, describe what you had to learn.
- Did you have to undergo some form of test before you became a full member?
- Was there a special ceremony to mark your initiation into this group?
- If so, describe this ceremony.
- Were there special rituals performed within this ceremony?
- If so, describe these rituals.
- Were there special symbols associated with your initiation?
- If so describe their significance and meaning.






Why have a Catholic School?

Who goes to a Catholic School? Why?

The Catholic School

Aims of a Catholic School.

What makes a Catholic School different to other secular schools?



Notes to Worksheet CC-CC2: The Catholic School

Divide the class into 4 groups.

Give each group a large piece of butcher's paper with one of the four headings from the Worksheet.

Give each group about 10 minutes working on one sheet and adding as many ideas / answers to the question.

At the end of the 10 minutes have students move to the next question.

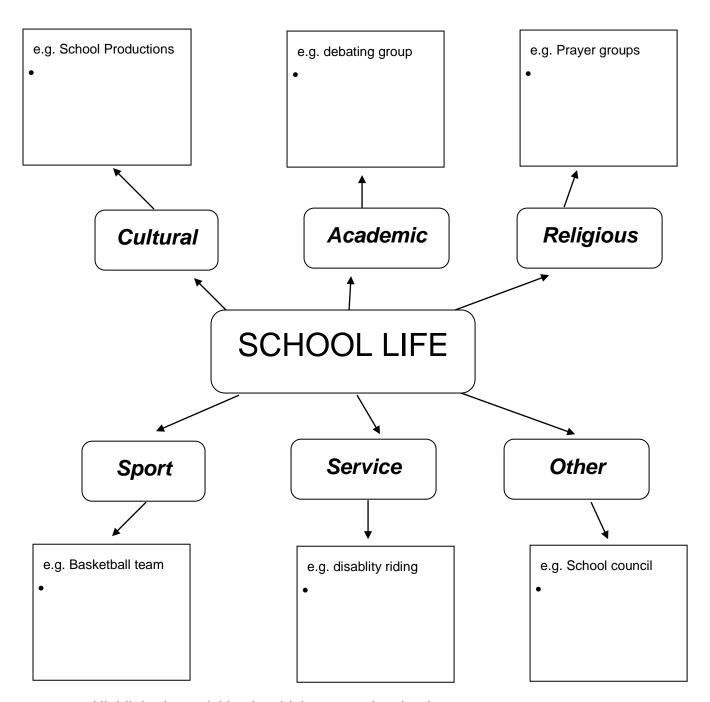
When all groups have had a chance to add to all sheets stop the process.

Pin the sheets up and discuss.



Different Aspects

Make a list of the activities included in the following categories that make up your school life.



- Highlight the activities in which you are involved.
- Underline the activities that you would like to atempt.
- Give reasons why you think it is important to be involved in all aspects of school life.



Other material available from Trish Bartlett Resources.

Modules of Work Years 7 to 12

Each module contains	
	Lesson plans
	Worksheets
	Overheads
	Assessment Tasks

Permission is given to copy worksheets and overheads for non-commercial classroom use only.

Each module is available as a booklet to download from the web site.

KITS

Survival Kits

A great resource for the REC: the Kit is comprised of a series of worksheets for the unforeseen absences.

Lenten/Easter Kit

The Lenten/Easter Kit is a series of modules linked from Year 7 to Year 10. Each module looks at a different aspect of the Lenten / Easter Season thus avoiding repetition over the four years. By Year 10, students will have a more enriched and varied understanding of this season of the Church's calendar.

Advent/Christmas Kit

The Advent/Christmas Kit is a series of modules linked from Year 7 to Year 10. Each module looks at a different aspect of the Advent / Christmas Season thus avoiding repetition over the four years. By Year 10, students will have a more enriched and varied understanding of this season of the Church's calendar.

A Journey to the Sacred

"A Journey to the Sacred" is a five part series delving into the places of worship of each of the five main Religious Traditions.

Modules of work that complement the

NSW Studies of Religion

Preliminary and HSC Course (2006 / 2007)

A subscription service is available.

As a subscriber, you will receive a range of products and benefits, including automatic access to all updated worksheets and data shows as soon as they become available. Find out how subscription will save you money and keep you up-to-date.

For more information, log onto www.tbresources.com.au

Contact information:

E-mail: trish@tbresources.com.au

Phone: 04111 57094

